## ECS455: Chapter 4 Multiple Access

Dr.Prapun Suksompong prapun.com/ecs455 Office Hours: BKD 3601-7 Monday 9:20-10:20 Wednesday 9:20-10:20

Parameter	Fixed WiMAX	Mobile WiMAX	HSPA	1x EV-DO Rev A	Wi-Fi
Standards	IEEE 802.16- 2004	IEEE 802.16e- 2005	3GPP Release 6	3GPP2	IEEE 802.11a/g/n
Peak down link data rate	9.4Mbps in 3.5MHz with 3:1 DL-to-UL ratio TDD; 6.1Mbps with 1:1	46Mbps <sup>a</sup> with 3:1 DL- to-UL ratio TDD; 32Mbps with 1:1	14.4Mbps using all 15 codes; 7.2Mbps with 10 codes	3.1Mbps; Rev. B will support 4.9Mbps	54 Mbps <sup>b</sup> shared using 802.11a/g; more than 100Mbps peak layer 2 through- put using 802.11n
Peak uplink data rate	3.3Mbps in 3.5MHz using 3:1 DL-to-UL ratio; 6.5Mbps with 1:1	7Mbps in 10MHz using 3:1 DL-to-UL ratio; 4Mbps using 1:1	1.4Mbps ini- tially; 5.8Mbps later	1.8Mbps	
Bandwidth	3.5MHz and 7MHz in 3.5GHz band; 10MHz in 5.8GHz band	3.5MHz, 7MHz, 5MHz, 10MHz, and 8.75MHz initially	5MHz	1.25MHz	20MHz for 802.11a/g; 20/40MHz for 802.11n
Modulation	QPSK, 16 QAM, 64 QAM	QPSK, 16 QAM, 64 QAM	QPSK, 16 QAM	QPSK, 8 PSK, 16 QAM	BPSK, QPSK, 16 QAM, 64 QAM
Multiplexing	TDM	TDM/OFDMA	TDM/CDMA	TDM/ CDMA	CSMA
Duplexing	TDD, FDD	TDD initially	FDD	FDD	TDD
Frequency	3.5GHz and 5.8GHz initially	2.3GHz, 2.5GHz, and 3.5GHz initially	800/900/1,800/ 1,900/ 2,100MHz	800/900/ 1,800/ 1,900MHz	2.4GHz, 5GHz
Coverage (typical)	3–5 miles	< 2 miles	1–3 miles	1–3 miles	< 100 ft indoors; < 1000 ft outdoors
Mobility	Not applicable	Mid	High	High	Low

## ECS455: Chapter 4 Multiple Access

4.1 TDD and FDD

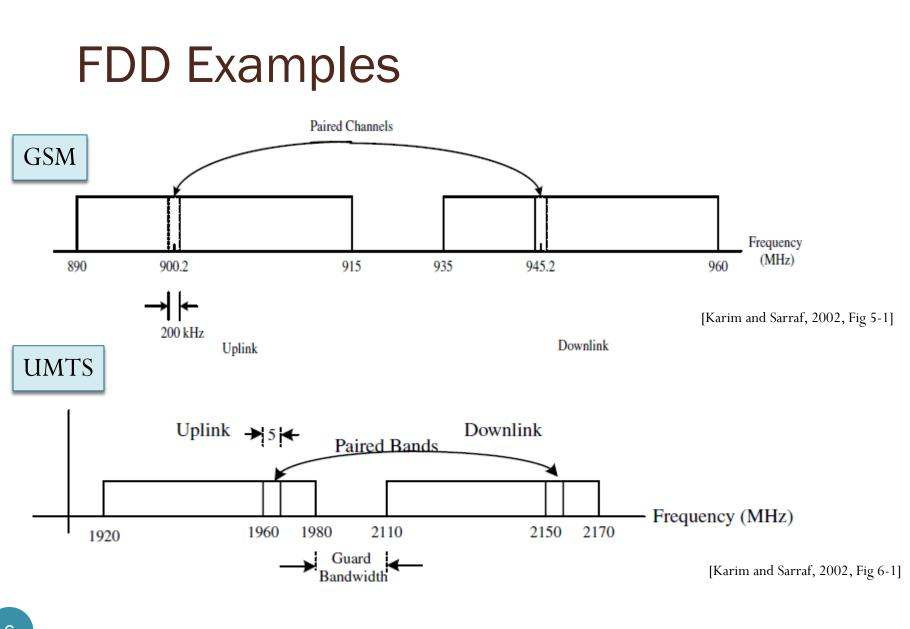
Dr.Prapun Suksompong prapun.com/ecs455 Office Hours: BKD 3601-7 Monday 9:20-10:20 Wednesday 9:20-10:20

#### Duplexing

- Allow the subscriber to send "simultaneously" information to the base station while receiving information from the base station.
  - Talk and listen simultaneously.
- Definitions:
  - Forward channel or downlink (DL) is used for communication from the infrastructure to the users/stations
  - **Reverse channel** or **uplink (UL)** is used for communication from users/stations back to the infrastructure.
- Two techniques
  - 1. Frequency division duplexing (FDD)
  - 2. Time division duplexing (TDD)

#### Frequency Division Duplexing (FDD)

- Provide *two distinct bands* of frequencies (simplex channels) for every user.
- The **forward band** provides traffic from the base station to the mobile.
- The **reverse band** provides traffic from the mobile to the base station.
- Any *duplex* channel actually consists of two *simplex* channels (a forward and reverse).
- Most commercial cellular systems are based on FDD.



### Time Division Duplexing (TDD)

- The UL and DL data are transmitted on the **same carrier frequency** at different times. (Taking turns)
  - Use time instead of frequency to provide both forward and reverse links.
  - Each *duplex* channel has both a **forward time slot** and a **reverse time slot**.
- If the *time separation* between the forward and reverse time slot is *small*, then the transmission and reception of data *appears* simultaneous to the users at both the subscriber unit and on the base station side.
- Used in Bluetooth and Mobile WiMAX

#### Problems of FDD

- Each transceiver simultaneously transmits and receives radio signals
  - The signals transmitted and received can vary by more than 100 dB.
  - The signals in each direction need to occupy bands that are *separated far apart* (tens of MHz)
- A device called a **duplexer** is required to filter out any interference between the two bands.

#### Advantages of FDD

- TDD frames need to incorporate guard periods **equal to the max round trip propagation delay** to avoid interference between uplink and downlink under worst-case conditions.
- There is a **time latency** created by TDD due to the fact that communications is not full duplex in the truest sense.
  - This latency creates inherent sensitivities to propagation delays of individual users.

#### Advantages of TDD

- Duplexer is not required.
- Enable *adjustment* of the downlink/uplink ratio to efficiently support *asymmetric* DL/UL traffic.
  - With FDD, DL and UL always have fixed and generally, equal DL and UL *bandwidths*.
- Assure *channel reciprocity* for better support of link adaptation, MIMO and other closed loop advanced antenna technologies.
- Ability to implement in *nonpaired spectrum* 
  - FDD requires a pair of channels
  - TDD only requires a single channel for both DL and UL providing greater flexibility for adaptation to varied global spectrum allocations.

## ECS455: Chapter 4 Multiple Access

4.2 Introduction to Multiple Access

Parameter	Fixed WiMAX	Mobile WiMAX	HSPA	1x EV-DO Rev A	Wi-Fi
Standards	IEEE 802.16- 2004	IEEE 802.16e- 2005	3GPP Release 6	3GPP2	IEEE 802.11a/g/n
Peak down link data rate	9.4Mbps in 3.5MHz with 3:1 DL-to-UL ratio TDD; 6.1Mbps with 1:1	46Mbps <sup>a</sup> with 3:1 DL- to-UL ratio TDD; 32Mbps with 1:1	14.4Mbps using all 15 codes; 7.2Mbps with 10 codes	3.1Mbps; Rev. B will support 4.9Mbps	54 Mbps <sup>b</sup> shared using 802.11a/g; more than 100Mbps peak layer 2 through- put using 802.11n
Peak uplink data rate	3.3Mbps in 3.5MHz using 3:1 DL-to-UL ratio; 6.5Mbps with 1:1	7Mbps in 10MHz using 3:1 DL-to-UL ratio; 4Mbps using 1:1	1.4Mbps ini- tially; 5.8Mbps later	1.8Mbps	
Bandwidth	3.5MHz and 7MHz in 3.5GHz band; 10MHz in 5.8GHz band	3.5MHz, 7MHz, 5MHz, 10MHz, and 8.75MHz initially	5MHz	1.25MHz	20MHz for 802.11a/g; 20/40MHz for 802.11n
Modulation	QPSK, 16 QAM, 64 QAM	QPSK, 16 QAM, 64 QAM	QPSK, 16 QAM	QPSK, 8 PSK, 16 QAM	BPSK, QPSK, 16 QAM, 64 QAM
Multiplexing	TDM	TDM/OFDMA	TDM/CDMA	TDM/ CDMA	CSMA
Duplexing	TDD, FDD	TDD initially	FDD	FDD	TDD
Frequency	3.5GHz and 5.8GHz initially	2.3GHz, 2.5GHz, and 3.5GHz initially	800/900/1,800/ 1,900/ 2,100MHz	800/900/ 1,800/ 1,900MHz	2.4GHz, 5GHz
Coverage (typical)	3–5 miles	< 2 miles	1–3 miles	1–3 miles	< 100 ft indoors; < 1000 ft outdoors
Mobility	Not applicable	Mid	High	High	Low

#### Multiple Access Techniques

- Allow **many** mobile users to **share** simultaneously a finite amount of radio spectrum.
- For high quality communications, this must be done without severe degradation in the performance of the system.
- Important access techniques
  - 1. Frequency division multiple access (FDMA)
  - 2. Time division multiple access (TDMA)
  - 3. Spread spectrum multiple access (SSMA)
    - Frequency Hopped Multiple Access (FHMA)
    - Code division multiple access (CDMA)
  - 4. Space division multiple access (SDMA)
  - 5. Random access
    - ALOHA

## Chapter 4 Multiple Access

#### 4.3 FDMA and TDMA

# Frequency division multiple access (FDMA)

- The *<u>oldest</u>* multiple access scheme for wireless communications.
- Used exclusively for multiple access in 1G down to individual resource units or physical channels.
- Assign individual channels to individual users.
  - Different carrier frequency is assigned to each user so that the resulting spectra do not overlap.
  - During the period of the call, no other user can share the same channel.
- **Band-pass filtering** (or heterodyning) enables separate demodulation of each channel.

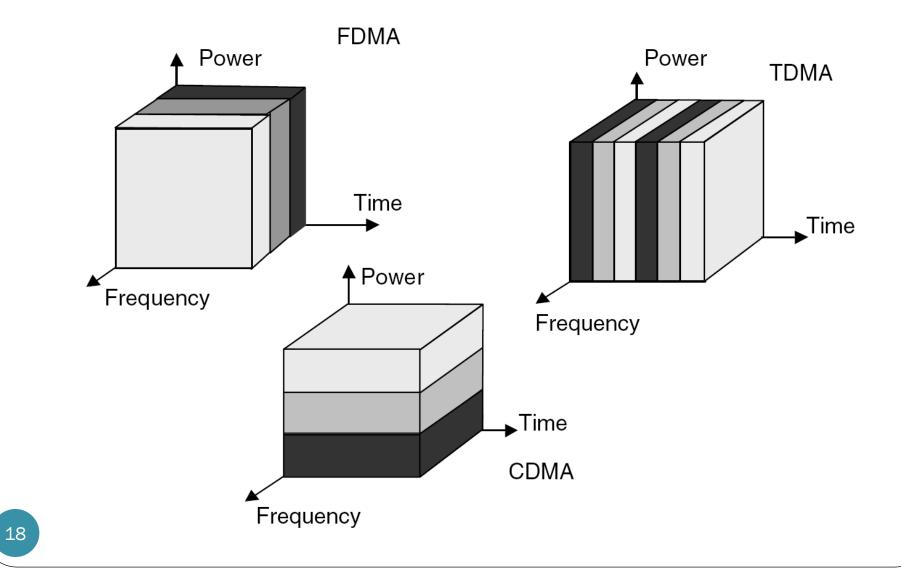
### FDMA (2)

- If an FDMA channel is not in use, then it sits idle and can**not** be used by other users to increase or share capacity.
  - It is essentially a <u>wasted resource</u>.
- In FDD systems, the users are assigned a channel as a pair of frequencies.

#### Time division multiple access (TDMA)

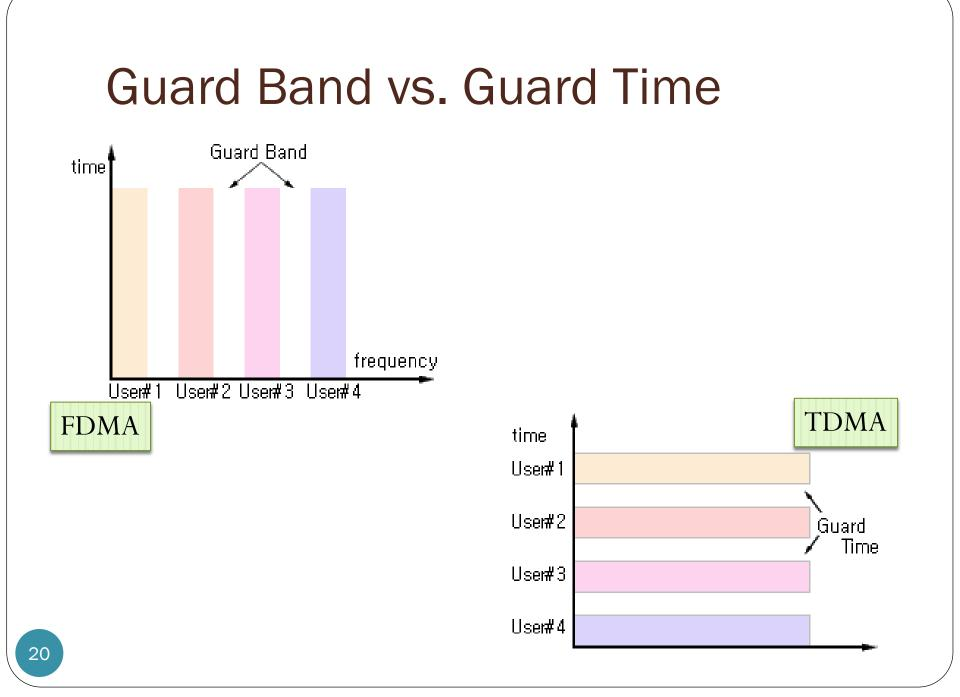
- Divide the radio spectrum into **time slots**.
- In each slot only one user is allowed to either transmit or receive.
- A channel may be thought of as a particular time slot that reoccurs every frame, where *N* time slots comprise a frame.
- Transmit data in a **buffer-and-burst method** 
  - The transmission for any user is non-continuous.
  - Digital data and digital modulation must be used with TDMA.
  - This results in low battery consumption, since the subscriber transmitter can be turned off when not in use (which is most of the time).
- An obvious choice in the 1980s for digital mobile communications.

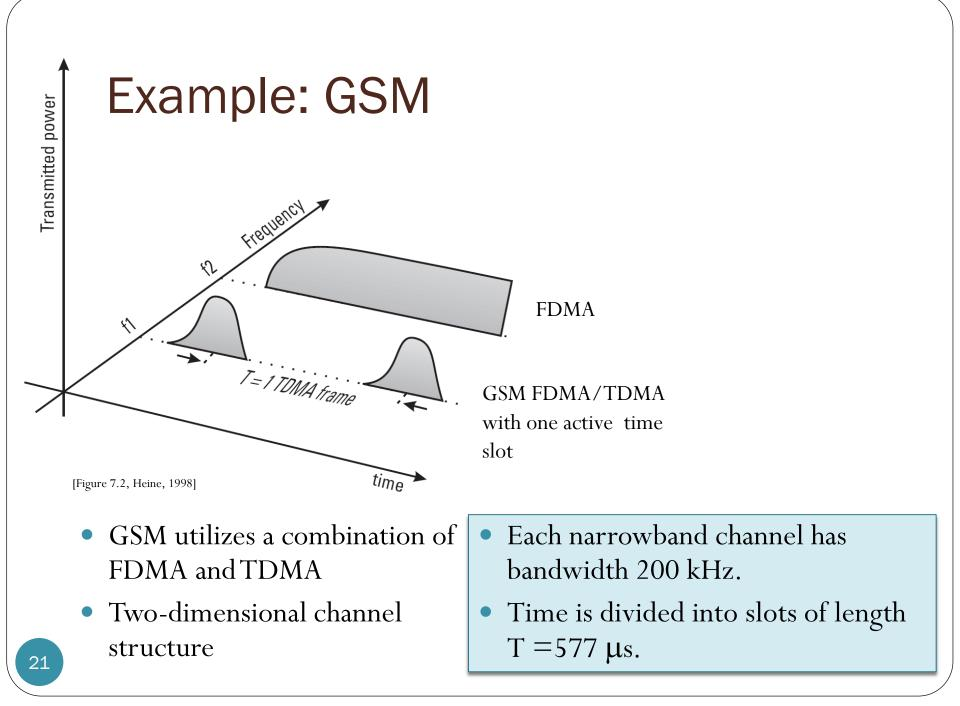
#### FDMA vs. TDMA



#### Tradeoffs

- TDMA transmissions are slotted
  - Require the receivers to be **synchronized** for each data burst.
  - **Guard times** are necessary to separate users. This results in larger overheads.
  - FDMA allows completely **uncoordinated transmission** in the time domain
    - No time synchronization among users is required.
- The complexity of FDMA mobile systems is lower when compared to TDMA systems, though this is changing as digital signal processing methods improve for TDMA.
- Since FDMA is a continuous transmission scheme, fewer bits are needed for **overhead** purposes (such as synchronization and framing bits) as compared to TDMA.
- FDMA needs to use costly **bandpass filters**.
  - For TDMA, no filters are required to separate individual physical channels.

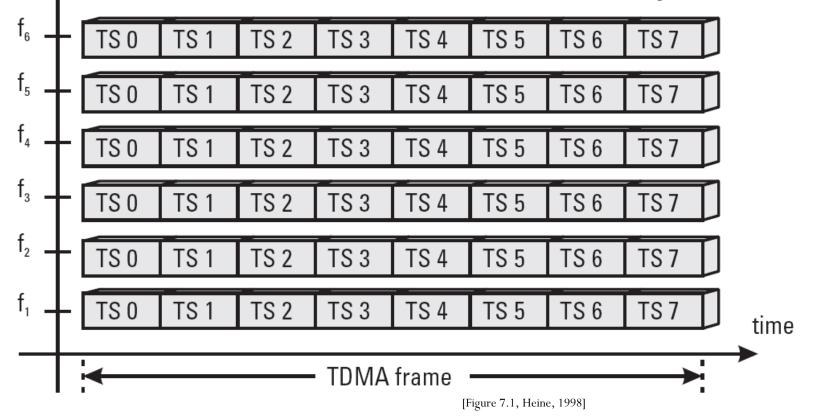




#### The FDMA/TDMA structure of GSM

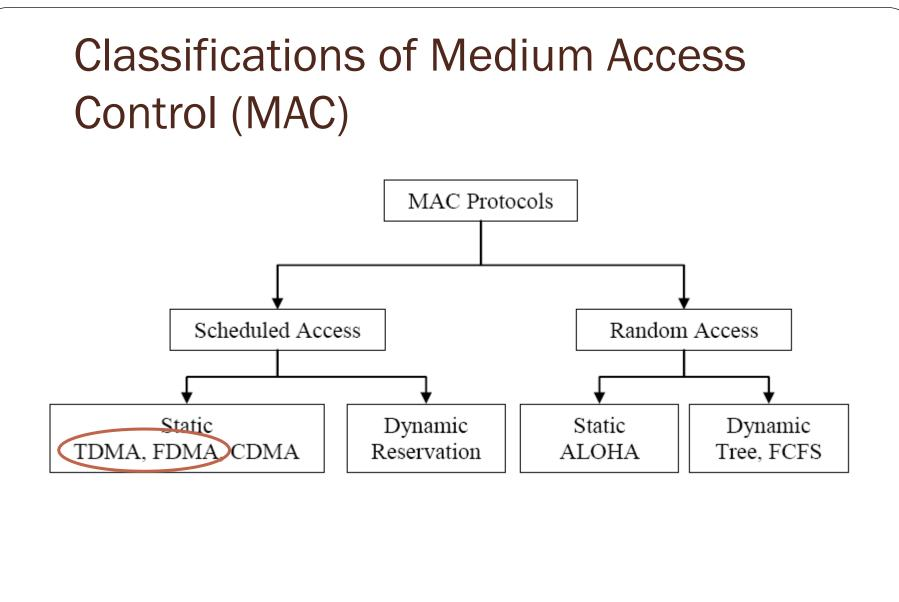
• In full-rate configuration, eight time slots (TSs) are mapped on every frequency.

A BS with 6 carriers, as shown here, has 48 (8 times 6) physical channels (in fullrate configuration).



22

Frequency



Cellular System	Multiple Access Technique		
Advanced Mobile Phone System (AMPS)	FDMA/FDD		
Global System for Mobile (GSM)	TDMA/FDD		
US Digital Cellular (USDC)	TDMA/FDD		
Pacific Digital Cellular (PDC)	TDMA/FDD		
CT2 (Cordless Telephone)	FDMA/TDD		
Digital European Cordless Telephone (DECT)	FDMA/TDD		
US Narrowband Spread Spectrum (IS-95)	CDMA/FDD		
	CDMA/FDD		
W-CDMA (3GPP)	CDMA/TDD		
	CDMA/FDD		
cdma2000 (3GPP2)	CDMA/TDD		